

# THE CITY OF NEW YORK OFFICE OF THE COMPTROLLER

#### INTERNAL CONTROL AND ACCOUNTABILITY DIRECTIVES

# DIRECTIVE #29: VENDOR/CUSTOMER MAINTENANCE AND TAX REPORTING REQUIREMENTS

#### INTRODUCTION

This Directive contains The City of New York's (City) Vendor/Customer data maintenance and mandated tax reporting requirements. It sets forth the responsibilities of all City agencies for the proper processing of their Vendor/Customer data and transactions recorded on the resulting tax reporting forms. City agencies and Vendor/Customers have the primary responsibility for the integrity of information and tax reporting data and ensuring that this information is updated timely.

The City is required to comply with the Internal Revenue Service (IRS) regulations and with mandatory filing requirements when generating and reporting tax information to its Vendor/Customers and to the IRS.

The Office of the Comptroller (Comptroller) coordinates the tax reporting process for the City and has revised this Directive to ensure the accuracy and integrity of reported information and to also introduce the Payee Information Portal (PIP) as an alternative for Vendor/Customers who do business with the City.

The Comptroller is responsible for approving all Vendor/Customers added to or deactivated from FMS and for informational changes. This Directive contains information that should be provided to the Comptroller in order for Vendor/Customers to be properly managed in FMS.

This Directive is issued pursuant to the authority of the Comptroller as provided in Chapter 5, Section 93 of the *New York City Charter*.

# **Table of Contents**

1.	GENERAL INFORMATION	4
	1.1 Directive Organization	4
	1.2 Effective Date	4
	1.3 Assistance	4
	1.4 Comptroller's Internal Control and Accountability Directives	4
2.	DEFINITIONS	5
3.	DOMESTIC VENDOR/CUSTOMER PROCESS	6
	3.1 FMS Domestic Vendor/Customer Approval	<i>7</i>
	3.2 Payee Information Portal (PIP)	
	3.3 Disregarded Entities and IRS Name/TIN Mismatches	
	3.4 Vendor/Customer Deactivations	
	3.5 Validation Requests for City Employees	16
	3.6 Third Party Assignments	16
4.	TAX REPORTING FOR DOMESTIC FORMS 1099-MISC AND 1099-INT	16
	4.1 Types of 1099s	16
	4.2 Detail Object Codes	
	4.3 Always-Reportable Detail Object Codes	17
	4.4 Generating Forms 1099-MISC	
	4.5 Reporting Thresholds	20
	4.6 The Office of the Comptroller Website	20
5.	CITY AGENCY REVIEW AND CORRECTION PROCEDURES	20
	5.1 Entering the FMS Payment Documents	21
	5.2 Reviewing 1099-Related Transactions	21
	5.3 Corrective Action	22
6.	TAX REPORTING FOR DOMESTIC REAL ESTATE TRANSACTIONS	25
	6.1 Condemnation Payments	25
	6.2 Watershed Payments	26
	6.3 Form 1099-S Reporting	26
	6.4 Forms 1099-INT	26
7.	FOREIGN VENDOR VALIDATION AND TAX REPORTING	26
	7.1 Requests for Foreign Vendor Validations	26
	7.2 Foreign Vendor Questionnaire and IRS Mandated Substantial Presence Test	27
	7.3 IRS Forms W-8	28
	7.4 Employer Identification Numbers	30
	7.5 Foreign Vendor Payment Reviews and Withholding	30
	7.6 IRS Form 1042S Issuance	30
8.	DOMESTIC BACKUP WITHHOLDING	30
	8.1 Backup Withholding Required	31

	8.2 Exemptions from Backup Withholding	31
	8.3 Backup Withholding Rate	31
	8.4 Backup Withholding Process	31
9.	CONSEQUENCES OF NONCOMPLIANCE WITH REGULATIONS	32
	9.1 Penalty Assessments	32
10.	CITY AGENCY CONTACT INFORMATION, TRAINING, AND REFERENCE MATERIAL	33
	10.1 City Agency Contact Information: Annual Solicitation and FMS Contact Page	33
	10.2 Training and Reference Material	33
11.	APPENDICES	34
	11.1 Appendix I: How to Run 1099 Reports in InfoAdvantage	34
	11.2 Appendix II: Attaching a file to a Document	
	11.3 Appendix III: Fiscal Officer Letter Sample	41
	11.4 Appendix IV: Vendor/Customer Correction Letter Sample	42

#### 1. GENERAL INFORMATION

#### 1.1 Directive Organization

The Directive is divided into the following primary sections:

- 1. General Information
- 2. Definitions
- 3. Domestic Vendor/Customer Process
- 4. Tax Reporting for Domestic Forms 1099-MISC and 1099-INT
- 5. City Agency Review and Correction Procedures
- 6. Tax Reporting for Domestic Real Estate Transactions
- 7. Foreign Vendor Validation and Tax Reporting
- 8. Domestic Backup Withholding
- 9. Consequences of Noncompliance with Regulations
- 10. City Agency Contact Information and Reference Material
- 11. Appendices

# 1.2 Effective Date

This Directive is effective immediately and supersedes the previous version, issued September 27, 2013.

#### 1.3 Assistance

Questions or comments concerning this Directive should be addressed to: The Office of the Comptroller, Attention: Directives/Policy Unit, Bureau of Accountancy, Municipal Building, One Centre Street, Room 200 South, New York, NY 10007, via <u>Technical & Professional Standards Unit Email</u> (directives@comptroller.nyc.gov).

Questions concerning specific Vendor/Customer maintenance by City agencies should be addressed to <a href="maintenance">fmsvendor@comptroller.nyc.gov</a>.

Questions regarding PIP vendors who have not yet been validated or whose approval request have been rejected, should be addressed to <u>pipunit@comptroller.nyc.gov</u>.

Tax reporting questions should be addressed to 1099info@comptroller.nyc.gov.

## 1.4 Comptroller's Internal Control and Accountability Directives

An inventory of existing <u>Comptroller's Internal Control and Accountability Directives</u> is available on the <u>Comptroller's Website</u>.

#### 2. **DEFINITIONS**

Definitions of key terms used in this Directive are provided here:

**Detail Object Codes** are part of the accounting structure on payment requests that represent the type of services that are being paid to a City agency's Vendor/Customer. Each FMS Detail Object Code has been further defined in accordance with IRS regulations governing the issuance of tax reporting forms. Detail Object Codes generally fall within three categories as follows:

- "Always Reportable": Detail Object Codes representing legal or medical services provided by a Vendor/Customer to a City agency that will be reported on a tax reporting form.
- "Non-Reportable": Detail Object Codes that represent consumer goods that were purchased from a Vendor/Customer by a City agency that will not be reported on a tax reporting form.
- "Reportable": Detail Object Codes representing professional services provided by a Vendor/Customer to a City agency that may be reported on a tax reporting form, dependent on the Vendor/Customer's classification.

#### **IRS Forms**

- "Form 1042-S": Tax forms that report payments to foreign entities.
- "Form 1099-INT": Tax forms that report interest payments.
- "Form 1099-MISC": Tax forms that report payments deemed as medical, legal, and professional services.
- "Form 1099-S": Tax forms that report payments for real estate transactions.
- "Form W-9": Also known as "Request for Taxpayer Identification Number and Certification", is completed by City payees to certify their Name and Social Security Number (SSN) or Employer Identification Number (EIN). The SSN or EIN must match Social Security Administration or IRS records.

#### **Miscellaneous Definitions**

- "Active to" date is a date placed in FMS, which renders the address inactive and no transactions will be made to the address as of the date specified in the field.
- "CNTC" page in FMS lists contact information for each City agency.
- "Interactive TIN Matching" enables validation of Taxpayer Identification Numbers and name combinations prior to approval of a Vendor/Customer in FMS.
- "IRS e-Services" is a suite of web-based tools provided by the IRS that allow tax professionals and payers to complete certain transactions online with the IRS. Interactive TIN Matching (see above) is one of those tools.

- "Prevent New Spending" flag is a flag placed in FMS on a Vendor/Customer address that prevents City agencies from creating any new expenditure documents.
- "Third-Party Assignments" occur when City agencies designate an existing or new vendor to be a 'third-party' and assigns 'third-party' status to an existing vendor.
- "VCCA1" document is the City agency-initiated document used to create a new Vendor/Customer record.
- "VCMA1" document is the City agency-initiated document used to modify an existing Vendor/Customer record, including address, contact and legal name changes. The VCMA1 is also used to designate third party payee information.
- "VCUST" page in FMS is a repository where City agencies access all Vendor/Customers.

#### **Payee Information Portal**

• "Payee Information Portal" (PIP): A web application that allows City Vendor/Customers to manage account information, view financial transactions, and access forms 1099-MISC and 1099-INT.

**Taxpayer Identification Number** is an identification number used by the IRS. It is issued either by the Social Security Administration or by the IRS and falls within the following categories:

- "Employer Identification Number" (EIN) is issued by the IRS to businesses.
- "Social Security Number" (SSN) is issued by the Social Security Administration to individuals.

#### Vendor/Customer

• "Vendor/Customer" is a payee that supplies goods or services to a City agency.

**Vendor Support Division of the Comptroller's Bureau of Accountancy** is responsible for vendor approval, data management of vendor information in FMS and PIP, and monitoring IRS compliance and the issuance of tax reporting forms.

- "PIP/Tax Reporting Unit" is responsible for the approval of vendors that enroll in PIP, review of foreign vendor requests, administration of backup withholding procedures, and monitoring the issuance of tax reporting forms.
- "Vendor Validation Unit" works with City agencies for the resolution and approval of FMS Vendor/Customer documents.

#### 3. DOMESTIC VENDOR/CUSTOMER PROCESS

For the purposes of this Directive, a Vendor/Customer consists of all domestic or foreign individuals or entities that receive payments from the City. Information in FMS is supplied and entered by City agencies through FMS Vendor/Customer documents or through PIP

directly by Vendor/Customers. Because the Comptroller relies on FMS for its Vendor/Customer's filing and reporting responsibilities, the data should be complete, accurate, and entered timely.

In summary, FMS serves the following purposes as it relates to the content in this Directive:

- Enables compliance with IRS regulations;
- Ensures consistency of information across City agencies that conduct business with the same Vendor/Customers;
- Provides flexible online features for easy access to Vendor/Customer data;
- Ensures the privacy of Taxpayer Identification Numbers (TINs) for reimbursement and expenditure purposes.

The sections below describe the required procedures and forms related to FMS and PIP.

### 3.1 FMS Domestic Vendor/Customer Approval

Working with the Vendor Validation Unit, City agencies are responsible for the creation and modification of their Vendor/Customers through FMS VCCA1 and VCMA1 documents. Before requesting a new Vendor/Customer code for Vendor/Customers, City agencies should make sure the vendor is not already in FMS. Transactions for new Vendor/Customers cannot be processed in FMS unless approved by the Comptroller's Vendor Validation Unit (VVU) within the Bureau of Accountancy. For each new Vendor/Customer or for key Vendor/Customer information changes, City agencies should attach a copy of the Vendor/Customer's certified (signed) substitute Form W-9 (discussed below in Section 3.1.1) and any related supporting legal documentation to the vendor document (VCCA1 or VCMA1– see *Appendix II*) Vendor/Customer transactions are not eligible for processing in FMS on any accounting event or on contracts until approval is complete.

In order to comply with IRS regulations, the Comptroller's Office requires City agencies to retain original W-9s for four years after Vendor/Customers have completed services to City agencies.

The Vendor/Customer (VCUST) page is a repository where City agencies access all Vendor/Customers. Vendor documents (VCCA1 and VCMA1) are used to create and modify vendor records on the VCUST page. Every time a Vendor/Customer record is created, a 1099 record is also created on the 1099 Inquiry table (1099I). The 1099I record includes Vendor/Customer's the legal name, TIN, and address that will be used on Forms 1099.

#### 3.1.1. Substitute Form W-9

The Substitute Form W-9 is an IRS Form W-9 modified to comply with the City's informational needs. The Substitute Form W-9 contains additional contact information for Vendor/Customers and City agencies, including addresses (e.g.,

1099, Account Administrator Billing, Ordering, Payment, etc.) and 1099 classification types not listed in the IRS version. The information is used to generate Forms 1099 that reports payment(s) to the IRS. The FMS Substitute Form W-9 can be downloaded from the Comptroller's website at: <a href="http://comptroller.nyc.gov/forms-n-rfps/">http://comptroller.nyc.gov/forms-n-rfps/</a>.

A certified (signed) Substitute Form W-9 must be obtained from all Vendor/Customers. In addition, an updated Substitute Form W-9 must be obtained whenever key Vendor/Customer information changes are necessary (e.g. name or address updates, error corrections, etc.).

#### 3.1.2. Modification of Vendor Addresses

#### 3.1.2.1. Address Verifications

In order to avoid undeliverable checks and other correspondence, City agencies must review and verify the validity of FMS addresses with their Vendor/Customers. If an existing address needs to be updated, an FMS VCMA1 document should be processed with a Vendor/Customer address verification letter attached. Verification letters should be submitted on Vendor/Customer letterhead, or via e-mail, and contain the following information:

- o Vendor/Customer Number and Address ID; and
- The modification or correction requested for the address (e.g. new address, correction of misspelled street name, correction of zip code, etc.).

#### 3.1.2.2. FMS Address Modifications

Address modifications may affect Vendor/Customer payments, depending on how address modifications are made.

- Overwriting an address with updated information on an existing Address ID will not disrupt future payments.
- However, if an "Active To" date is present, or a "Prevent New Spending" (PNS) flag is marked on an existing Address ID and a new Address ID is created with updated information, future payments will be disrupted.

#### 3.1.3. Use of Post Office Boxes for Account Administrator and 1099 Addresses

In order to reduce the number of tax forms returned as non-deliverable by the United States Postal Service, the Comptroller is no longer accepting the use of PO Boxes for FMS 1099 and/or Account Administrator Addresses.

#### 3.1.4. Internal Revenue Taxpayer Identification Number Certifications

The City as a payer is required to request correct TINs from their payees in accordance with the following IRS regulations:

- Internal Revenue Code Section 6109(a)(1) provides that any payer required to file an information return, should include the payee's correct TIN.
- Internal Revenue Code Section 6109(a)(2) requires the payee to furnish their correct TIN to the payer.
- Internal Revenue Code Section 6109(a)(3) requires a payer to request a payee's TIN.
- Internal Revenue Code Section 3406(a)(1)(A) provides that certain payments are subject to backup withholding if the payee does not provide a valid TIN to the payer.

#### 3.1.5. IRS e-Services Requirement

IRS e-Services (defined above) provides Interactive TIN Matching for authorized payers. City agencies are required to have at least one staff member registered for IRS e-Services for vendor approval purposes. City agencies must verify valid TIN and name combinations against IRS records through IRS e-services and submit the results as an attachment to the VCCA1 and/or VCMA1 document with their W-9 forms for approval.

# Please Note: If the Interactive TIN Matching session produces a name and TIN "mismatch", then the W-9 for that Vendor/Customers may not be submitted to the Comptroller's Office for approval. City agencies must request corrected information from their Vendor/Customers before submitting forms for the Vendor/Customer in question to the Comptroller's Office for approval. Interactive TIN Matching session results submitted to the Comptroller's Office that show an Alias or Doing Business As ("DBA") name will be rejected.

To register or notify the Comptroller's Office of registration changes with e-Services, City agency staff should send an e-mail to the Vendor Support Division at <a href="mailto:1099info@comptroller.nyc.gov">1099info@comptroller.nyc.gov</a> to receive instructions in order to register.

City agencies are mandated to report personnel changes in order to revoke e-Services access when employees leave City service or transfer to other City agencies.

#### 3.1.6. Required Information on FMS: VCCA1 and VCMA1 Documents

### 3.1.6.1. Vendor/Customer Creation Department Document (VCCA1)

The VCCA1 is the City agency-initiated document used to create a new Vendor/Customer record. For new Vendor/Customers, the VCCA1 should be entered in order to commence the approval process. Even though Vendor/Customers may have business with several City agencies, they are considered vendors of the City and, therefore, should only be assigned one Vendor/Customer number. The system will automatically generate a 10-digit Vendor/Customer Number which will be unique to that Vendor/Customer for all of its contracts with City agencies.

# 3.1.6.2. Avoiding Vendor/Customer Code Duplication

For complete tax reporting and for data integrity purposes, City agencies should ensure that only one FMS Vendor/Customer number is used for each Vendor/Customer. City agencies must check FMS to ensure that they are not replicating Vendor/Customer Codes that were previously created or when a Vendor has already created a PIP account. This can be done through FMS queries. The FMS inquiry window that should be used is the Vendor/Customer (VCUST), which allows searches on names and TINs. When conducting Vendor/Customer searches, City agencies should use a wild card search (e.g., City agencies can enter "\*Jane D\* instead of "Jane Doe" in the Legal Name field or "\*6789" instead of "123456789" in the Taxpayer ID Number field). The 1099I table should also be used to verify that the particular TIN in question is not currently in FMS.

#### 3.1.6.3. Vendor/Customer Modification Department Document (VCMA1)

The VCMA1 is the City agency-initiated document used to modify an existing Vendor/Customer record, including address, contact, and legal name changes. The VCMA1 is also used to designate third party payee information.

Some of the modifications that can be submitted on VCMA1 documents include, but are not limited to:

- o Add a new address location (Address ID/Address Type);
- o Modify an existing address location and/or contact information;
- o Modify a 1099 Reportable address;
- o Modify a legal name on both the VCUST and 1099I pages;
- o Change the Vendor/Customer status from "Inactive" to "Active".

### 3.1.6.4. Avoiding Vendor/Customer Duplication of Modifications

City agencies must check FMS to ensure that they are not replicating modifications that have already been completed by their Vendor/Customer in PIP. This can be done through FMS queries. The FMS inquiry window that should be used is the Vendor/Customer Modification Query (VCMQ).

#### 3.1.7. Vendor/Customer Document and Supporting Legal Documents

After receiving the FMS Substitute Form W-9 from Vendor/Customers and completing an Interactive IRS e-services TIN Matching session that demonstrates that the TIN listed on the Substitute W-9 is a match, City agencies should enter a document to establish a new record or modify existing Vendor/Customer information in FMS.

The following information is required on the VCCA1 and VCMA1 documents:

- "Document Name" must contain the submitter's name and their contact information, including e-mail address and telephone number.
- "Document Description" must contain a brief description of the intended action, including, but not limited to:
  - Additional Address
  - o Address Change
  - o Remove "Active To" Date
  - o City Employee Approval
  - o 18B Attorney
  - o 1099 Classification Change
  - o TIN Type Change
  - o Name Change
  - o TIN Change
  - o Minority/Women-Owned Business Enterprise Vendor (M/WBE)
  - o New Vendor/Customer
  - o 3<sup>rd</sup> Party Assignment
  - o "Extended Description" should contain the actual changes and justifications for the changes.

#### 3.1.7.1. IRS Letter 147C and Legal Document Requirements

An IRS Letter 147C, copy of a Social Security Card, and/or other legal documents will be required for Vendors that have a legal, corporate, or organizational change (e.g. mergers, acquisitions, dissolutions, etc.) or legal name change. Documents should be no more than two years old prior to the submission of a request to establish a new record or the modification of existing Vendor/Customer data.

City agencies that have instituted due diligence processes will also be required to attach legal documents with their FMS Vendor/Customer Document.

City agencies should direct any inquiries regarding this process to their Vendor Validation Unit liaison, or to <a href="mailto:fmsvendor@comptroller.nyc.gov">fmsvendor@comptroller.nyc.gov</a>.

# 3.1.8. Vendor/Customer Classification Flags for Government Entities

Vendor/Customers that are government entities or New York City employees are not eligible for 1099 reporting. The "1099 Reportable" checkbox is automatically marked on the VCCA1 and VCMA1, which will indicate that the Vendor/Customer is Reportable. If the information provided on the Substitute W-9 indicates that the Vendor/Customer is a government entity or New York City employee, then this field should be unchecked.

The 1099 Classifications listed below are found in the 1099 Reporting Information Section and Taxpayer Information Tab of the VCCA1 and VCMA1 that should have the 1099 Reportable field unchecked.

- Federal Government
- State Government
- Local Government
- Other Government
- City of New York Employee

#### 3.1.9. VCCA1 and VCMA1 Standards

To standardize Vendor/Customer data, City agencies should:

- Enter VCCA1 and VCMA1 data in uppercase (capital) letters;
- With the exception of an ampersand (&) and a dash (-), symbols and/or punctuation marks should <u>not</u> be included in the Legal Business Name and IRS e-services Interactive TIN Matching session; and
- Ensure that Legal Business names, TINs and TIN Types are consistent in VCUST and 1099I.

Documents **may be rejected** if City agencies do not conform to VCCA1 and VCMA1 standards.

#### 3.1.10. Vendor/Customer Attachments

Certified (signed) W-9s, IRS e-services Interactive TIN Matching results, and any related supporting legal documentation should be attached to the vendor document

(VCCA1 or VCMA1) as a PDF file. Multiple documents can be attached to the VCCA1 or VCMA1, but each document should be no larger than two megabytes (see *Appendix II*).

# 3.1.11. Modifications Entered By Vendor Validation Unit

Modifications to TIN and/or TIN/Type can only be completed by VVU. City agencies should contact their VVU liaison to request the modifications of TIN and/or TIN/Type.

# 3.1.12. Vendor Customer Modification Query (VCMQ) and Vendor History (VHIST)

City agencies should perform a Vendor Customer Modification Query (VCMQ) for a Vendor/Customer number to see if there are any vendor modifications pending before entering a VCMA1. Only one vendor modification should be in progress (Draft or Pending) at a time for the same vendor number. The VCMQ query can be accessed directly or through VCUST.

The Vendor History (VHIST) query is also available for City agencies that need a complete listing of all Vendor/Customer documents that were approved in FMS.

#### 3.1.13. Correcting VCUST and 1099I Data for Established Vendor/Customers

As part of the continuing effort to improve the quality of information in FMS, City agencies should regularly review all of their existing Vendor/Customers and obtain new Substitute Form W-9s as necessary. City agencies should verify the approval dates shown on VCUST and review, with their Vendor/Customers, the validity of the information listed on VCUST as discussed below. City agencies should also check information, at least annually, contained between VCUST and 1099I to ensure that payee names are identical. Any necessary corrections and syncing of information should be done with an FMS VCMA1 document.

#### 3.1.14. Vendor Customer Document Rejections

VCCA1 and VCMA1 documents that require follow-up actions will be rejected for City agencies in order to resolve outstanding issues.

#### 3.2 Payee Information Portal (PIP)

Working with the PIP/Tax Reporting Unit, Vendor/Customers are responsible for the creation and maintenance of their PIP accounts. PIP allows Vendor/Customers to make updates to their legal information, view transactions, and access their IRS Forms 1099-MISC and 1099-INT. Enhancements were made to PIP that allow for the submission of electronically signed W-9 forms. Vendors are no longer required to mail or fax a signed PIP Substitute Form W-9 to the Comptroller's Office.

Vendor/Customers fall within two categories for PIP access:

- Established Vendor/Customers who already have an FMS Vendor/Customer Code and current FMS activity. City agencies must supply payees with their Vendor/Customer Code. These Vendor/Customers will complete an activation process by entering their check or Agreement number and creating a User ID to access their PIP account online; and
- New Vendor/Customers who will complete the PIP session enrollment process, which includes creating a User ID and entering required account information.

Agencies can refer new Vendor/Customers to PIP, but must adhere to the guidelines below.

#### 3.2.1. Established FMS Vendor/Customers

Established Vendor/Customers can be referred to PIP when City agencies work with the Vendor Validation Unit to clear the following FMS issues:

- IRS Name/TIN mismatches
- IRS Backup Withholding Flags
- Duplicated Vendor Codes

City agencies should be aware that activation requests will be rejected if Vendor/Customers have one or more of the conditions listed above.

Please Note: Established FMS Vendors that have existing Agreements and have a legal, corporate, or organizational change in their organizations require intervention from agencies and should not be referred to PIP. Agencies that hold Agreements must work with the Vendor Validation Unit to resolve issues that will facilitate necessary contract actions.

#### 3.2.2. New Vendor/Customers

New Vendor/Customers can be referred to PIP if they have not conducted business with the City previous to the activation process.

#### 3.2.3. Foreign Vendors

PIP does not meet information requirements mandated by the IRS for foreign tax reporting. As such, foreign vendors, such as vendors using an iTIN (defined above) should not be referred to PIP.

City agencies must forward their foreign vendor validation request to the Comptroller (See <u>Section 7</u> for more information on the foreign vendor process.).

#### 3.2.4. PIP Address Modifications by Vendor/Customer and FMS Transactions

City agencies should be aware that Vendor/Customers have the ability to add "Active To" dates and "Prevent New Spending" flags to their PIP account information. These actions can disrupt a City agency's payment to its

Vendor/Customer. City agencies, specifically areas that enter payment vouchers, should check for active Address IDs before finalizing their FMS document.

#### 3.2.5. PIP Service Level Agreement and Vendor Active Status

The Comptroller's Office will process PIP Vendor Customer documents in FMS within 5-10 business days, excluding City holidays. City agencies wishing to check on their Vendor/Customer's approval status must review FMS table VCUST ("Vendor Active Status" field).

# 3.3 Disregarded Entities and IRS Name/TIN Mismatches

A Disregarded Entity is a business that remains independent from its owner. Vendor/Customers that identify themselves as a Disregarded Entity must use their proprietary TIN to avoid Backup Withholding and related penalties. Any validation requests with un-matching Name and TIN combinations will be rejected.

#### 3.4 Vendor/Customer Deactivations

The Comptroller is responsible for the deactivation of Vendor/Customers in FMS. Deactivation prevents the processing of accounting transactions against vendor/customers, but leaves historic data intact. Deactivation of vendor/customer codes can be accomplished by taking any of the three resulting actions within a vendor/customer modification document.

- **Inactive:** If the Vendor/Customer's Active Status is changed to "Inactive," accounting transactions cannot be processed. The Vendor/Customer can only be used in the solicitation process if commodity codes are specified.
- **Active To:** If an "Active To" date is placed, the address is inactive and no payments will be made to the address as of the date specified in the field.
- **Prevent New Spending:** If a "Prevent New Spending" flag is applied on a Vendor/Customer address, any chain of expenditure documents already in process will be completed, but will prevent City agencies from creating any new expenditure documents.

#### 3.4.1. Actions Prompting Deactivations

Vendor/Customer deactivations may generally occur under the following circumstances:

- Legal changes (e.g. mergers, acquisitions, dissolutions, etc.);
- Requests from Vendor/Customers;
- Duplication of Vendor/Customer codes.

City agencies may review FMS Table VCUST (Change Management) to review reasons why deactivations were performed.

#### 3.5 Validation Requests for City Employees

PIP requests from Vendor/Customers choosing "New York City Employee" will be rejected and referred back to City agencies. City agencies must enter FMS Vendor/Customer documents for their employees. This action is taken for the following reasons:

- The PIP Unit does not have the means necessary to verify that requests are coming from City employees; and
- As a matter of due diligence, City agencies should vet their employees.

#### 3.6 Third Party Assignments

The VCMA1 allows City agencies to designate an existing or new vendor to be a third party and assigns third party status to an existing vendor.

City agencies wishing to establish third party assignments will need to initially enter a VCMA1 document with PDF attachments of legal authorizations (i.e., court document with a raised clerk's seal, a notarized letter from primary vendor, etc.). Once documents are reviewed by the Vendor Validation Unit and the Chief Accountant or designee, the VCMA1 will be approved.

<u>Please Note:</u> The Document Description field of the VCCA1 or VCMA1 should contain "Third Party Request" and list names of the assignee and assignor.

Back to the Beginning of the Directive

#### 4. TAX REPORTING FOR DOMESTIC FORMS 1099-MISC AND 1099-INT

IRS Forms 1099 record Reportable payments to the City's Vendor/Customers at calendar year-end. To ensure correct tax reporting, City agencies should enter accurate information for payments in FMS. The City complies with IRS regulations by mailing a copy of the Form 1099 to Vendor/Customers by January 31<sup>st</sup> of each year.

City agencies should be aware that Vendor/Customers may access a copy of their Form 1099 by activating themselves in PIP. City agencies should refer Vendor/Customers to the PIP website (<a href="https://a127-pip.nyc.gov/webapp/PRDPCW/SelfService">https://a127-pip.nyc.gov/webapp/PRDPCW/SelfService</a>) for registration instructions.

The following sections describe the required forms and related procedures.

#### 4.1 Types of 1099s

Depending on the type of payment, payments made using Reportable Detail Object Codes (Section 4.2 below) may be reported on various Form 1099s. The Detail Object Code, therefore, determines the 1099 type that will be generated and records the income in the applicable reporting 1099 box. Detail Object Codes that are defined as services may be reported on Form 1099-MISC. Detail Object Codes defined as interest are reported on Form 1099-INT. The OBJ screen's 1099 "Type of Return" field will display

a value of "M" (for 1099-MISC), "I" (for 1099-INT) if the Detail Object Code is Reportable, or will be blank if the Detail Object Code is Non-Reportable. The 1099 "Type of Income" field on OBJ also displays the box on the Form 1099 where the income will be reported.

#### 4.1.1. Independent Consultants and City Employees

City agencies must ensure that payments to Vendor/Customers, who are independent consultants or City Employees, are properly classified and in compliance with IRS regulations governing 1099 and W2 reporting. Additional information is available in IRS Publication 15-A, *Employer's Supplemental Tax Guide*.

#### 4.2 Detail Object Codes

Based on the Detail Object Code, FMS determines whether a payment is deemed Reportable to the IRS. For 1099 reporting purposes, FMS Detail Object Codes are defined as Non-Reportable, Reportable, or Always-Reportable (<u>Section 4.3</u>, below) on the OBJ table. If the Detail Object Code on a payment request is defined as Reportable, a Form 1099 may be generated. However, a Form 1099 will also be generated for Non-Reportable entities if the payment is assigned an Always-Reportable Detail Object Code.

#### 4.3 Always-Reportable Detail Object Codes

IRS regulations specify that payments for legal and medical or health care services are Always-Reportable, including when payment for these services are made to Vendor/Customers whose FMS 1099 Classification falls under Non-Reportable entities. Using Always-Reportable Detail Object Codes on a payment request acts as an override on the Vendor/Customer's reportability, and will result in the generation of Forms 1099-MISC regardless of classification types.

Detail Object Codes marked as legal or medical or health care services are defined in FMS as Always-Reportable on the OBJ table under the General Options section.

#### 4.4 Generating Forms 1099-MISC

City agencies are responsible for the accuracy of all payments reported on Form 1099. FMS data is used to generate Form 1099-MISC, which is required to be sent to Vendor/Customers and to the IRS. Two primary factors determine whether a Form 1099-MISC will be generated:

- Whether the Vendor/Customer has a Reportable 1099 Classification Type; and
- The type of payment made; the various types of payments determine whether a 1099 will be generated.

Reportable payments (as defined in OBJ) fall under:

- Services categorized under rentals (Box 1);
- Other income (Box 3), which is generally for employee death benefits;
- Medical and health care payments (Box 6);
- Nonemployee compensation (Box 7); and
- Gross proceeds paid to an attorney (Box 14).

The City of reports the majority of its payments under Nonemployee compensation (Box 7) for professional services. Professional services can include auditing, consulting, actuarial services, and business services such as repairs, mechanical, and temporary personnel services.

<u>Please Note</u>: All Vendor/Customers having Always-Reportable detailed object codes on payment requests will automatically receive 1099-MISC forms.

The City issues consolidated forms for payments classified under 1099-MISC and 1099-INT. The consolidated forms reflect Reportable income from all City agencies (except the Department of Education and the School Construction Authority, which generate their own 1099 forms).

The chart below summarizes when a Form 1099-MISC or 1099-INT will be generated.

1099 Classifications	Detail Object Code Reportability	Forms 1099-MISC & 1099-INT Generation			
Reportable Classifications					
<ul><li>Individual</li><li>Sole Proprietor</li></ul>	Non-Reportable	No			
<ul><li>Partnership</li><li>Nonresident Alien</li><li>Trust</li></ul>	Reportable	Yes			
<ul> <li>Joint Venture</li> <li>Estate</li> <li>LLC filing as Partner</li> <li>LLC filing as Sole Proprietor</li> <li>Sole Proprietor/Small Business</li> </ul>	Always Reportable	Yes			
N	on-Reportable Classifications				
<ul><li>Corporation</li><li>Federal Government</li><li>State Government</li><li>Local Government</li></ul>	Non-Reportable	No			
<ul> <li>Other Government</li> <li>Other Non-Profit Organization</li> <li>City of New York</li> </ul>	Reportable	No			
Employee  Church or Church- Controlled Organization Personal Service Corporation	Always Reportable	Yes			

Back to the Beginning of the Directive

#### 4.5 Reporting Thresholds

FMS consolidates all City-generated reportable payments for tax reporting purposes on a single Form 1099 for each Vendor/Customer (with the exception of the Department of Education and the School Construction Authority, as noted previously). FMS automatically ensures that the City complies with IRS stipulated minimum income amounts (known as reporting thresholds) for each 1099 box on Forms 1099-MISC and 1099-INT. Below is a table that indicates the minimum threshold requirements in order for a Vendor/Customer to receive Form 1099.

1099 Form	1099 Box	Minimum Threshold
	1 – Rents	\$600
	3 – Other Income	\$600
1099 – MISC	6 – Medical and Health Care Payments	\$600
	7 – Nonemployee Compensation	\$600
	14 – Gross Proceeds Paid to an Attorney	\$0
1099 – INT	1 – Interest Income	\$600

# 4.6 The Office of the Comptroller Website

City agencies and 1099 recipients can obtain up-to-date 1099-MISC and 1099-INT information from the Comptroller's Web Site at: <a href="http://comptroller.nyc.gov/general-information/tax-reporting/">http://comptroller.nyc.gov/general-information/tax-reporting/</a>.

#### 5. CITY AGENCY REVIEW AND CORRECTION PROCEDURES

City agencies are responsible for the accuracy and integrity of 1099 reporting. Accordingly, City agencies must perform the following reviews:

- Ensuring that information is accurate when entering vendor and payment documents into FMS:
- Reviewing 1099-related transactions initiated during the year;
- Verifying the accuracy of 1099 coding in FMS, including Detail Object Codes; and
- Ensuring that corrective action is taken for all detected errors.

The following sections discuss the review procedures that City agencies should perform to ensure the accuracy and integrity of the data in FMS.

#### 5.1 Entering the FMS Payment Documents

City agencies should ensure that errors are not introduced into FMS at the time payment requests and other accounting transactions are entered. This includes ensuring that Detail Object Code(s) on payment requests are correct. Detail Object Codes designated/assigned to payment requests should reflect the services being provided by Vendor/Customers. City agencies can refer to FMS OBJ Inquiry screen to determine whether a Detail Object Code is 1099-Reportable.

# 5.2 Reviewing 1099-Related Transactions

The Form 1099 Vendor Review Audit by Department report (CWA-VNDR99-001) provides City agencies with a listing of all 1099-Reportable payments made during the calendar year. The CWA-VNDR99-001 sorts transactions by TIN and Vendor/Customer code, and details the inquiring City agency's share of 1099-Reportable income that will be reported at year-end for each Vendor/Customer. The CWA-VNDR99-001 also identifies the 1099 box in which Reportable payments will be recorded. The CWA-VNDR99-001 can be run at any time during the calendar year (commencing in February of the current tax year) so that City agencies can enter timely corrections.

#### 5.2.1. Reviewing the CWA-VNDR99-001 Report

City agencies should review the CWA-VNDR99-001 to ensure that it includes only 1099-Reportable Vendor/Customers, and payments that are made using appropriate Detail Object Codes.

<u>Please Note:</u> Month 13 pertains to the period in FMS opened for adjustments pertaining to the prior fiscal year. For 1099 purposes, January 1 through June 30 entries may be corrected in Month 13.

City agencies should generate CWA-VNDR99-001 reports on a monthly basis to assist in the review and correction process. All errors found in the CWA-VNDR99-001 review process should be corrected during the Regular Cycle (*Section 5.3.1.*).

City agencies should reference <u>Appendix I</u> for further instructions on running the CWA-VNDR99-001.

# 5.2.2. Form 1099 Vendor Review Audit by Department Report (CWA-VNDR99-001) Review Procedures

When conducting the 1099 transaction review, City agencies should check information on the CWA-VNDR99-001 report against the VCUST, 1099I and OBJ screens. This process may reveal errors on either or both the VCUST, 1099I and in accounting transactions.

#### 5.2.2.1. Erroneous Vendor/Customer Information

If a Non-Reportable Vendor/Customer is listed on the CWA-VNDR99-001 Report, City agencies should check the Classification on VCUST to determine if the indicator is incorrect. For example, if the 1099 Classification is improperly chosen for a corporation, the corporation will improperly receive a Form 1099 if the threshold requirement is not as stated in *Section 4.5*.

# 5.2.2.2 Erroneous Detail Object Codes

City agencies should evaluate the accounting transactions for each Vendor/Customer to ensure that Detail Object Codes are correct. The reportability of Detail Object Codes can be reviewed on the OBJ screen. If the analysis reveals that improper Detail Object Codes were used, City agencies should use a Journal Voucher – Department Redistribution Expense document (J5Es) to make corrections in accordance with procedures in Section 5.3, below.

#### 5.3 Corrective Action

In order to correct key informational errors, City agencies should obtain and enter correct data from Substitute Forms W-9. For payment corrections, J5E entries should be performed in accordance with the procedures set forth below.

#### 5.3.1. Correcting Entries during the Regular Cycle

The term "Regular Cycle" applies to the period during the calendar year that City agencies are permitted to correct 1099-related errors. The Regular Cycle runs from January of the current tax year to mid-January of the following year. J5E documents, entered on-line in FMS, may be used at any time during the Regular Cycle to correct erroneous vendor/customer payment(s) found on the CWA-VNDR99-001 Report taking the following time frames into consideration:

- Month 13 (where corrections can be completed for transactions that took place between January through June); and
- The initial generation of Forms 1099 (where corrections can be completed for transactions that took place between July and December). Agencies should follow the FMS Bulletin provided during this time of year, which mentions the Amended Cycle to make necessary corrections.

# 5.3.1.1. Journal Voucher – Department Redistribution Expense (J5E) Preparation

The instructions below should be followed:

- J5E document corrections should be submitted by the close of FMS Period Month 13 for the period covering January through June.
- The payment request number should be entered in the "Reference" tab on the Accounting section of the J5E. By linking the J5E with an associated accounting document, an audit trail is provided for corrections made to transactions listed on the CWA-VNDR99-001 Report.
- o The Vendor/Customer Code and Address Code should be entered in the Line Group section and Vendor Customer Information Tab of the J5E. If the Vendor/Customer code is not entered, only FMS ledgers will be updated and the Vendor/Customers income will remain unaffected on generated Forms 1099-MISC and 1099-INT. Information pertaining to the Vendor/Customer (i.e., address information) will populate once documents are validated.
- o The "Extended Description" field in the Header Section of the document should list the name and phone number of the person at the City agency who prepared the J5E along with a brief description that the purpose of the document is for 1099 corrections.
- o The "Contact Code" field in the Header Section of the document should be selected on the J5E.

# 5.3.1.2 Journal Voucher – Department Redistribution Expense (J5Es) Document Level 3Approval Process

 J5Es should have Level 3 Approval in FMS at the City agency level by the Chief Fiscal Officer (CFO), CFO equivalent, or authorized designee. City agencies

#### 5.3.2. Corrections in the Amended Cycle

The term "Amended Cycle" applies to the period that City agencies are permitted to make corrections to Forms 1099 that were initially issued by January 31<sup>st</sup>, enabling the generation of Corrected Forms 1099. The Amended Cycle runs between February and March of the year immediately following the calendar year covered by the Forms 1099. During these months, there are two amended cycles that occur during each month, referred to as sub-cycles. Corrections to Vendor/Customer's income to Forms 1099 that have already been generated should be made using the 1099 Maintenance Document (M1099). The M1099

document is used only after the initial generation of Forms 1099 and is used to correct amounts reported on Forms 1099. City agencies can make corrections during amended sub-cycles held in February and March. Corrected Forms 1099 are generated at the end of each sub-cycle. City agencies should enter M1099 corrections if the City agency's Vendor/Customer data and/or accounting entries, which are reflected on the Forms 1099, were not adjusted during the Regular Cycle.

<u>Please Note</u>: J5E documents will not update income information after the initial generation of Forms 1099.

City agency-prepared M1099 documents should be approved by the Bureau of Accountancy before acceptance into FMS. The following is required for M1099 approval:

- Level 3 Approval at the City agency Level
   M1099s should have Level 3 Approval in FMS at the City agency level by the Chief Fiscal Officer (CFO), CFO equivalent, or authorized designee.
- 2. City agency Request for M1099 Approval by the Comptroller.

A request on City agency letterhead, signed by the City agency's Fiscal Officer, should be attached to the M1099 for document approval by the PIP/Tax Reporting Unit. The letter should contain the following information:

- M1099 Document number
- Date of M1099 entry
- Vendor/Customer name
- Vendor/Customer code
- TIN numbers, if TIN was corrected on VCUST
- Justification for correction and type of correction
- Preparer's name and phone number

Please Note: City agencies should attach a copy of their Fiscal Officer letter to M1099 documents for timely approvals, but will still be required to submit original copies to the Comptroller's Bureau of Accountancy. (See <u>Appendix II</u> and <u>Appendix III</u> for instructions on attaching documents and the Fiscal Officer Letter Sample.)

City agencies should contact the PIP/Tax Reporting Unit if they require a correction in TIN for the amended 1099. Mail original request letters for M1099 approval(s) to:

City of New York

Office of the Comptroller

Bureau of Accountancy

Vendor Support Division

Attn: PIP/Tax Reporting Unit One Centre Street, Room 200S

New York, NY 10007

The Bureau of Accountancy will apply Level 5 Approval, where appropriate, in accordance with these instructions.

#### 5.3.3. Corrections in the Post Amended Cycle

Form 1099-MISC or 1099-INT recipients may require that form information be corrected after the final amended cycle has ended in March. A letter of correction from the city agency's Fiscal Officer may be provided to the Vendor/Customer to be filed with their taxes in lieu of generating a Form 1099. City agencies should verify that all information is correct before drafting the correction letter. Please forward a convenience copy to the respective City agency's Principal 1099 Contact and to 1099 Administrators. (See <u>Appendix IV</u> for the Vendor/Customer Correction Letter sample.)

#### 6. TAX REPORTING FOR DOMESTIC REAL ESTATE TRANSACTIONS

The IRS requires Form 1099-S to be filed to report the proceeds from the sale or exchange of real estate. Interest payments in connection with these real estate sales or exchanges should also be reported to the IRS using Form 1099-INT. The City purchases property from private owners for public use for primarily two purposes: the use of the land (commonly called condemnations), and watershed use. The Comptroller ensures the reporting of real estate transactions to the IRS and the submission of the appropriate Forms 1099-S and 1099-INT to the property owners. The property owners are considered Vendor/Customers for tax reporting purposes.

The following sections describe the City's reporting responsibilities in connection with these real estate transactions.

#### 6.1 Condemnation Payments

Payments for condemnations are made by the City to Vendor/Customers in accordance with New York State statute. Compensation for condemnations includes payments for principal, as well as interest from the date ownership is transferred to the City (vesting date) until the final payment. As the City makes partial payments (advances) for principal to the Vendor/Customers, the interest associated with these principal payments should also be made.

#### 6.2 Watershed Payments

The City purchases properties near watercourses for the protection of its Watersheds. These payments require Form 1099-S be filed to report the proceeds from the sale to the seller.

# 6.3 Form 1099-S Reporting

The aggregate (total) of principal payments on real estate sales or exchanges should be reported on the 1099-S after final principal payment is made. This should include all advances paid plus the final payment made to the Vendor/Customers. The 1099-S should be issued at the end of the calendar year in which final payment is made in accordance with the final decree.

#### 6.4 Forms 1099-INT

Vendor/Customers receive payment for interest beginning from the vesting date to the date of the final payment. Payments for interest are made on a regular basis and generally correspond to the respective advance payment. Accordingly, the Comptroller should issue a 1099-INT each year a Vendor/Customers receives interest.

#### 7. FOREIGN VENDOR VALIDATION AND TAX REPORTING

The City conducts business with Vendor/Customers who are not United States persons for tax purposes. The City, as a payer, is required to request a Form W-8 (W-8-BEN, W-8-BEN-E, W-8-ECI, W-8-EXP or W-8-IMY) from any foreign Vendor/Customer to whom it is making an FMS payment related to rendering of services and/or goods and issue IRS Form 1042-S.

The sections below describe the City's reporting responsibilities and procedures in connection with foreign vendor validation and 1042S reporting.

#### 7.1 Requests for Foreign Vendor Validations

Requests for Foreign Vendor Validation are processed by the PIP/Tax Reporting Unit. Foreign Vendor/Customers, however, may not be referred to the Payee Information Portal (PIP). PIP does not have the capability to generate a W-8 form, issue the required Foreign Vendor Questionnaire, or to evaluate foreign vendor IRS requirements.

City agencies requiring approval of a foreign Vendor/Customer should forward a PDF file of the Foreign Vendor Questionnaire, appropriate IRS Form W-8, and Interactive TIN Matching session results to <a href="mailto:1042vendor@comptroller.nyc.gov">1042vendor@comptroller.nyc.gov</a>. The Subject Line of the e-mail must contain the Vendor/Customer's name. The IRS has issued different versions of the W-8. (See <a href="mailto:Section 7.3">Section 7.3</a> below for a complete listing and description of IRS Forms W-8.) The Foreign Vendor/Customer must make sure that they are submitting an appropriate version of the W-8. It is the City agency's responsibility to collect these documents for foreign vendor validation requests. Both the Foreign Vendor Questionnaire and IRS Form W-8s are available on the Comptroller's website <a href="http://comptroller.nyc.gov/forms-n-rfps/w9substitute-w8/">http://comptroller.nyc.gov/forms-n-rfps/w9substitute-w8/</a>).

Once the submitted documents have been reviewed and deemed sufficient, the PIP/Tax Reporting Unit will enter an FMS VCCC1 document to validate the foreign vendor in FMS. The PIP/Tax Reporting Unit will contact City agencies if any follow up actions are necessary. Late responses will result in delayed validation approvals.

### 7.1.1. United States Taxpayer Identification Number Requirement

Because of the nature of City agency payments, the IRS requires that all foreign vendors should submit their W-8 with a United States based TIN. Acceptable TIN types, as defined above, can be EINs, and Social Security Numbers.

## 7.2 Foreign Vendor Questionnaire and IRS Mandated Substantial Presence Test

The Foreign Vendor Questionnaire must be completed by both the City agency and the foreign vendor. Approval of the validation request will be dependent on the correct submission of the Foreign Vendor Questionnaire and W-8 form. Incorrect or incomplete submission of documents will not be processed by the PIP/Tax Reporting Unit.

The PIP/Tax Reporting Unit uses the IRS mandated Substantial Presence Test (described below) to determine if the vendor is deemed 1042 (foreign vendor) or 1099 (domestic) Reportable. City agencies will be informed of validation status once the vendor has been approved in FMS.

The questionnaire includes the following items to be answered by the foreign vendor and City agency:

Foreign Vendor Questions	<ul> <li>Vendor's country of residence</li> <li>Substantial Presence Test</li> <li>US-based Taxpayer Identification Number</li> <li>Physical Payment address</li> <li>Tax Treaty Benefit claims</li> <li>Contact Information</li> </ul>
City Agency Questions	<ul> <li>Country where services will be performed</li> <li>FMS Vendor Code(s)</li> <li>FMS Contracts &amp; Object Code(s)</li> <li>Services provided by foreign vendor</li> </ul>

#### 7.2.1. Substantial Presence Test

The Substantial Presence Test helps to determine whether the foreign vendor has significant presence in the United States for the calendar year. If the vendor passes the Substantial Presence Test, he will be deemed a domestic 1099 Reportable vendor and will be required to submit appropriate documentation to support their domestic status.

To meet the test, a foreign vendor should be physically present in the United States on at least:

- 31 days during the current year; and
- 183 days during the 3-year period that includes the current year and the two concurrent years before.

<u>Please Note:</u> In order for foreign vendor requests to be approved, all pertinent forms should be submitted for validation. City agencies that submit requests with insufficient information or forms will be contacted.

#### 7.2.2. Source of Income Test (Location of Rendered Services)

City agencies should note the location of services being performed in order to determine the correct tax reporting status for their Vendor/Customers. Both boxes should not be selected. Incorrect answers can trigger foreign withholding of 30%. If the vendor was physically present or if they provided services within the United States, "United States" should be marked for Question 9 on the Foreign Vendor Questionnaire.

If the vendor was not physically present, if they provided services outside the United States, mailed a product or sold a license for use by the City agency, "Foreign Territory" should be marked for Question 9 on the Foreign Vendor Ouestionnaire.

#### 7.3 IRS Forms W-8

An electronic submission of a Foreign Vendor Questionnaire and appropriate W-8 form to the PIP/Tax Reporting Unit will commence the validation process of foreign vendors. However, the IRS requires that the vendor submit an original W-8 form with a valid US-based TIN.

# 7.3.1. W-8 Form Types

The IRS has issued five types of W-8 forms that will be accepted for validation.

- 7.3.1.1 Form W-8BEN (Certificate of Foreign Status of Beneficial Owner for United States Tax Withholding and Reporting Individuals) is used by foreign Individuals to:
  - Establish foreign status;
  - Claim that such person is the beneficial owner of the income for which the form is being furnished or a foreign partner in a partnership subject to taxes; and
  - If applicable, claim a reduced rate of, or exemption from, withholding under an income tax treaty.

- 7.3.1.2 Form W-8BEN-E (Certificate of Status of Beneficial Owner for United States Tax Withholding and Reporting Entities) is used by foreign entities to:
  - Claim that such entity is the beneficial owner of the income for which the form is being furnished or a foreign partner in a partnership subject to taxes; and
  - If applicable, claim a reduced rate of, or exemption from, withholding under an income tax treaty.
- 7.3.1.3 Form W-8ECI (Certificate of Foreign Person's Claim That Income Is Effectively Connected with the Conduct of a Trade or Business in the United States) is used by a foreign person to:
  - Establish foreign status;
  - Claim that such person is the beneficial owner of the income for which the form is being furnished or is an entity engaged in a U.S. trade or business submitting the form on behalf of the owners or partners, and
  - Claim that the income is effectively connected with the conduct of a trade or business in the United States.
- 7.3.1.4 Form W-8EXP (Certificate of Foreign Government or Other Foreign Organization for United States Tax Withholding and Reporting) is used by a vendor to:
  - Establish foreign status;
  - Claim that such person is the beneficial owner of the income for which the form is being furnished, and
  - Claim a reduced rate of, or exemption from taxes as a foreign government, international organization, foreign central bank of issue, foreign tax-exempt organization, foreign private foundation, or government of a U.S. possession
- 7.3.1.5 Form W-8IMY (Certificate of Foreign Intermediary, Foreign Flow-Through Entity, or Certain U.S. Branches for United States Tax Withholding and Reporting) is used by a vendor when receiving a Reportable amount or withholdable payment on behalf of another person or as a flow-through entity.
  - **Please Note:** If a foreign entity is unsure of which IRS Form W-8 to submit to the City, the foreign vendor should directly contact the International Services Hot Line at the Internal Revenue Service. Their phone number is (267) 941-1000.

#### 7.3.2. Original W-8 Form Requirement and Signature Expiration Date

An original W-8 form is required for Comptroller files. After a foreign vendor has been approved in FMS, City agencies should submit their original (pen signed) W-8 form to the PIP/Tax Reporting Unit.

As per IRS regulations, the W-8 will expire after three years of the signature date. City agencies should request that the foreign vendor submit an updated W-8 to the City at least 6 months before the signature expiration date if they are still conducting business with City agencies.

<u>Please Note:</u> City agencies should ensure that W-8 forms are submitted with a signature and a US based date format (*dd/mm/yyyy*).

## 7.4 Employer Identification Numbers

If an organization is performing services within the United States or has a presence in the United States, then the vendor is required to obtain an Employer Identification Number.

#### 7.5 Foreign Vendor Payment Reviews and Withholding

City agencies should perform a monthly review of foreign vendor payments to ensure compliance with foreign tax reporting. Payments processed with a foreign address using the 'Miscellaneous Payee' vendor code (MISCPAYVEN) should also be monitored. Payments and invoices pertaining to payment vouchers should be reviewed to ensure the proper reporting at year-end.

A tax treaty is an agreement between a foreign country and the United States which avoids double taxation. If a tax treaty benefit is not claimed, then IRS regulations require that the City withhold 30% of the payment for submission to the IRS Withheld amounts are immediately submitted to the IRS and are reported at year-end.

#### 7.6 IRS Form 1042S Issuance

At year-end the aggregate (total) of Reportable payments to foreign vendors and all withheld amounts are reported on IRS Form 1042-S.

#### 8. DOMESTIC BACKUP WITHHOLDING

Backup Withholding is a procedure whereby the City is required by the IRS, under certain conditions, to withhold an amount from Vendor/Customer's payments. The withheld amount (28 %) is submitted electronically to the IRS. The IRS will inform the Office of Comptroller when Backup Withholding from a Vendor/Customers is required.

#### 8.1 Backup Withholding Required

The IRS requires Backup Withholding if the Vendor/Customer:

- Has not complied with a City agency's request for a certified Substitute Form W-9 that matches IRS or Social Security Administration (SSA) records, or has not furnished his or her TIN, or
- Has furnished an incorrect TIN or name (the IRS will inform the Comptroller in these instances). The IRS reconciles TIN and name combinations on 1099s to SSA and IRS files annually. The IRS notifies the City during the month of October (via IRS Notice CP2100 Backup Withholding B-Notice) when the two sources do not match for a Vendor/Customer.

#### 8.2 Exemptions from Backup Withholding

The IRS deems only government entities to be exempt from Backup Withholding. Non-governmental 1099 Classifications listed in <u>Section 4.4</u> should comply with Backup Withholding regulations as mandated by the IRS.

#### 8.3 Backup Withholding Rate

When Vendor/Customers are not in compliance with IRS regulations, the Comptroller will withhold 28% (until further notice) of the gross Reportable compensation of Vendor/Customers conducting business with the City, as currently required by the regulations.

# 8.4 Backup Withholding Process

#### 8.4.1. The "B-Notice"

The Comptroller will issue Vendor/Customers a "B-Notice" if they are listed on the annual Backup Withholding file. The B-Notice is a backup withholding letter notifying Vendor/Customers that they should take actions to correct their records in FMS. In accordance with IRS compliance, B-Notices are issued by the Comptroller within 15 business days after receipt of IRS Notice CP2100. Backup Withholding of 28% of Reportable payments takes place no later than 30 business days after receipt of IRS Notice CP2100.

- 1st B-Notices are sent to Vendor/Customers who appear on the IRS backup withholding file for the first time. The B-Notice requests the Vendor/Customer to return a Backup Withholding Substitute Form W-9, which identifies the TINs and Vendor/Customer codes that need to be corrected by the Comptroller's Office.
- Second B-Notices are sent to Vendor/Customers who appear on the IRS backup withholding file for the second and third consecutive years.

- For Vendor/Customers who use an Employer Identification Number (EIN) to conduct business with the City, the 2nd B-Notice requests Vendor/Customers to obtain an IRS Letter 147C directly from the IRS. Vendor/Customers should send the IRS Letter 147C along with the copy of the 2nd B-Notice and the 2nd B-Notice Attachment to the Comptroller.
- For Vendor/Customers who use their Social Security Number (SSN) or Individual TIN to conduct business with the City, the B-Notice requests Vendor/Customers to submit a color copy of their Social Security card and 2nd B-Notice Attachments which identifies the Vendor/Customers code that need to be corrected by the Comptroller.

The Backup Withholding rate of 28% will be applied to all eligible payments if required legal documentation is not received within 30 business days.

#### 8.4.2. Reports to the IRS and to Vendor/Customers

Amounts deducted from Vendor/Customers as part of the Backup Withholding process will be submitted to the IRS on the next business day. Vendor/Customers may only recover withheld amounts from the IRS at year-end when amounts are reported on Forms 1099-MISC and 1099-INT, Box 4 (for federal income tax withheld).

### 8.4.3. The Office of the Comptroller Hotline

City agencies or B-Notice recipients may contact the Comptroller's Backup Withholding Hotline for assistance at (212) 669-8233.

#### 9. CONSEQUENCES OF NONCOMPLIANCE WITH REGULATIONS

City agencies are responsible for the accuracy of all Vendor/Customer information in FMS. City agencies are also responsible for accurately executing all payments and related corrections that lead to the generation of Forms 1099 by the City, as discussed in this Directive. Accordingly, City agencies are responsible for all IRS penalties that result from failures to maintain accurate Vendor/Customer and payment data.

The following section describes the penalties that may be assessed by the IRS.

#### 9.1 Penalty Assessments

The IRS imposes penalties for inaccurate Forms 1099 and other information returns. If the IRS assesses a penalty against the City because of erroneous or otherwise inaccurate IRS Forms 1099 or other information returns, then the Comptroller may charge the penalty back to the City agency responsible for the incorrect form. The current charges are up to \$250 per form that has been submitted with incorrect information to the IRS.

City agencies can avoid IRS imposed penalties by:

- Consistently reviewing their Vendor/Customer data;
- Ensuring that Name/TIN combinations are accurately listed on W-9 forms with the use of IRS e-Services; and
- Conducting comprehensive monthly payment reviews leading to the generation of tax reporting forms.

# 10. CITY AGENCY CONTACT INFORMATION, TRAINING, AND REFERENCE MATERIAL

#### 10.1 City Agency Contact Information: Annual Solicitation and FMS Contact Page

The Chief Fiscal Officer in each City agency is required to update his/her Tax Reporting Contacts in the FMS Contact (CNTAC) page when there are changes in tax reporting personnel. Instructions on changing the FMS CNTAC page can be obtained by accessing FMS Training, Training Books, Course 434 (Tax Reporting), Module 7: Department Tax Reporting Contacts Displayed in PIP, in the FMS Applications Portal (https://portal.fisa.nycnet/).

Additionally, the Comptroller's Office solicits City agency's contact information annually, during the month of March annually. City agencies are responsible for submitting a 1099 Contact Form to keep the Comptroller's Office apprised of all tax reporting staffing changes.

#### 10.2 Training and Reference Material

All employees with Vendor/Customer and tax reporting responsibilities should be adequately trained and should maintain, for ready reference, a complete and up-to-date FMS Vendor Research and Management manual, tax reporting reference material, and an up-to-date version of this Directive.

Back to the Beginning of the Directive

#### 11. APPENDICES

# 11.1 Appendix I: How to Run 1099 Reports in InfoAdvantage

#### 1. Overview of 1099 Reports

As a replacement to the FMS/2 report VA99 - Form 1099 Vendor Review Audit Report by Department, two reports are offered in InfoAdvantage:

- a. Report ID: CWA-VNDR99-001
  - Report Name: Form 1099 Vendor Review Audit by Department
  - Description: This report displays all transactions from the J1099 table for the prompted calendar year.
- b. Report ID: CWA-VNDR99-002
  - Report Name: Form 1099 Vendor Review Audit Report by Department-Summary
  - Description: This report displays a summary of transactions from the J1099 table for the prompted calendar year.

**Please Note:** Both reports are offered in PDF and Excel formats.

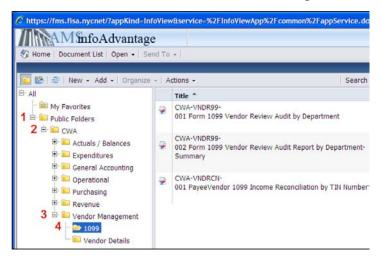
For additional information, City agencies should reference FMS Bulletin Volume XII, Number 77.

## 2. Instructions on Running 1099 Reports

a. Finding and Opening the Reports

The 1099 reports can be found by following the folder and path below:

Public Folders → CWA → Vendor Management → 1099

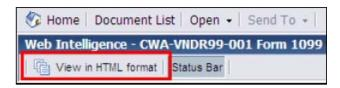


b. Double click on the report to open.



- c. Running the Reports
  - Step 1: Choosing a View

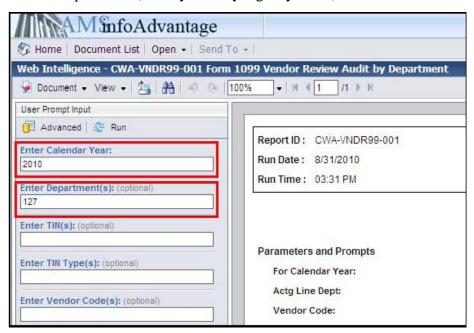
InfoAdvantage offers two ways for viewing reports – in HTML and PDF format. PDF is the default view, however to quickly run and view your report online, it is recommended to use the HTML view. To switch from the default PDF view to HTML, click on "View in HTML format" (see below).



• Step 2: Filling out Prompts

In the User Prompt Input section, enter the following prompts (see screenshot):

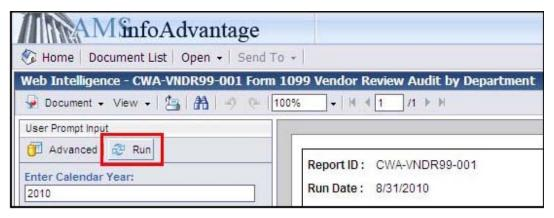
- Calendar Year
- o Department (Enter your City Agency Code)



Please Note: To see all records for the selected City Agency, leave the remaining prompts blank: TIN, TIN Type, and Vendor Code – these are optional prompts that can be used if searching for specific records. If needed, you can enter multiple values in the optional prompts by separating them with semicolons and without spaces, for example: TIN: 123456789;123456781;123456782.

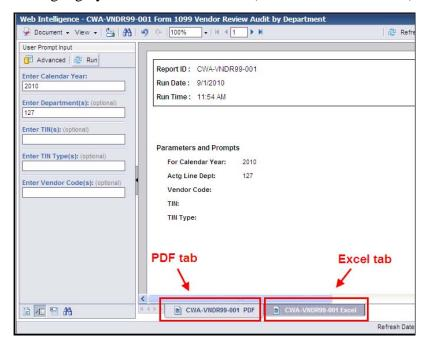
• Step 3: Running the Report

When you're done filling out the prompts, click on *Run*.



<u>Please Note</u>: Once the report is complete, PDF and Excel versions are generated – in the HTML view you can switch between the two formats by clicking on the tabs as seen below.

The light gray tab is the selected one (in this case the PDF tab).



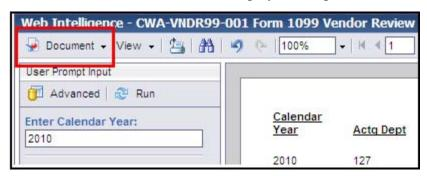
# • Step 4: Saving the Reports

If you're using the HTML view you have the option to save individual tabs of the report. If you plan on working only with the Excel tab for example, you can save it in Excel and PDF by following these steps:

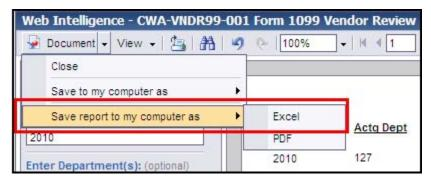
Saving the Excel Tab Only: Click on the *Excel* tab.



Click on the *Document* button to display the drop down list.



Click on the *Save report to my computer as* then click on *Excel* as shown below.



#### **Saving the PDF Tab Only**

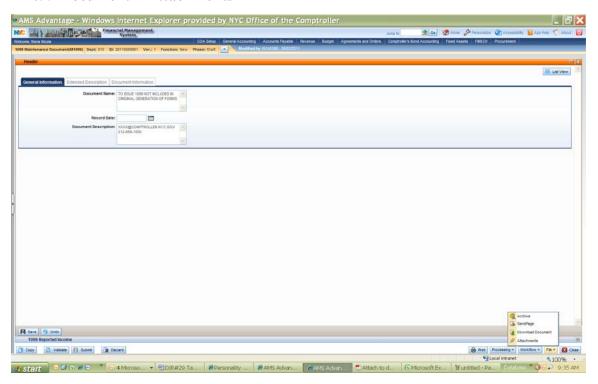
To save only the PDF tab, follow the steps above, but select PDF:

- Click on the **PDF** tab
- Click on the *Document* button to display the drop down list
- Click on the *Save report to my computer* as then click on PDF.

# 11.2 Appendix II: Attaching a file to a Document

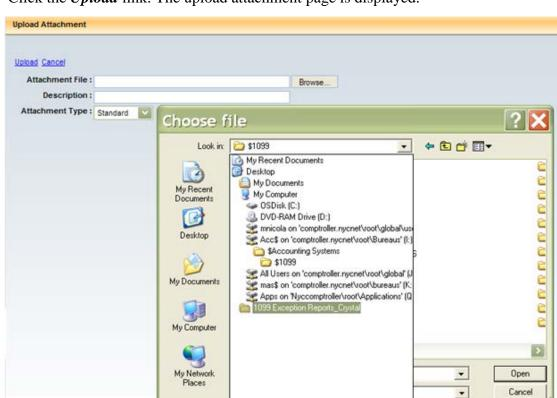
The example illustrated below uses an M1099 document for demonstrative purposes. The same steps should be followed for all vendor documents.

#### **M1099 Document – Attachments**



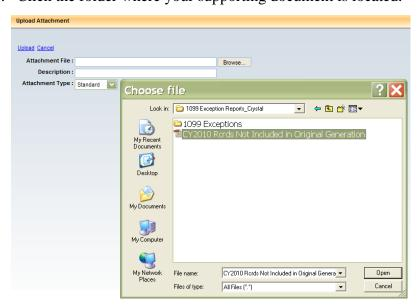
- 1. Click the *File* button.
- 2. Select *Attachments* from the menu displayed. The Attachments page is displayed.





3. Click the *Upload* link. The upload attachment page is displayed.

- 4. Click the *Browse* button to find the file you want to attach to the M1099 document. The *Choose file* window opens.
- 5. Click the folder where your supporting document is located.



- 6. Click the file you want to upload.
- 7. Click the *Open* button and the file name populates the *Attachment File* field.



- 8. Enter a description of the document in the *Description* field.
- 9. Click the *Upload* link to begin uploading.



10. Click on the **Return to Document** link.

**Please Note:** When the upload is successful, the Attachments page adds the File Name to the grid with a check mark.

Repeat Steps 3-9 to attach additional files when necessary.

# 11.3 Appendix III: Fiscal Officer Letter Sample

#### **City Agency Letterhead**

Date

The City of New York
Office of the Comptroller
Bureau of Accountancy
Vendor Support Division
Attn: PIP/Tax Reporting Unit
1 Centre Street, Room 2500N
New York, NY 10007

Dear Tax Reporting Administrators:

Incorporate the following information in the body of your letter.

- 1099 Maintenance Document #
- Date of M1099 Document Entry
- Vendor Name
- Vendor Code
- A description of error and reason for correction. State the detail object used on the payment voucher. Clarify if requesting a "Modified Record" and /or "New Record"
- TIN Number
- Attach a completed FMS Substitute Form W-9 for the vendor/customer if the
  correction was due to an erroneous TIN. Both The Fiscal Officer Letter and
  Substitute W-9 should be in PDF format.

If you have any questions, please contact (<u>Principal 1099 Contact</u>) of my staff at (<u>area</u> code) phone - number.

Sincerely,

Name of Fiscal Officer Fiscal Officer

# 11.4 Appendix IV: Vendor/Customer Correction Letter Sample

City Agency Letterhead
Date
Vendor/Customer Name TIN # Street Address, Room/Suite # City, State Zip Code
Dear (1099 Misc/Int Recipient's Name):
Please use this letter to (file/amend) your income return for Tax Year The 1099-(Miscellaneous/Interest) form did not reflect the correct amount due to (name reason for error).
The amount on your 1099-(Miscellaneous/Interest) form should report \$ in Box (#) (corresponding box title) for services rendered to The City of New York.
If you have any questions, please contact (Principal 1099 Contact) of my staff at (area code) phone - number.
Sincerely,
Name of Fiscal Officer
Fiscal Officer
cc: City Agency Principal 1099 Contact1099 Administrators

Back to the Beginning of the Directive